

To:Vermont LegislatureFrom:Michael Harrington, Labor CommissionerDate:June 10, 2020Subject:Unemployment Insurance Daily Update

This report includes both new and continuing efforts. New information is in RED.

General Update

- Fraud Update: We now have an active Fraud Unit at the Department and are meeting with the full UI Taskforce on a weekly basis. Vermonters are encouraged to report suspected fraud to the Department by contacting our fraud tip line at 802-828-4101. This line is exclusively for fraud reports. Claimants can also submit a fraud report online at: <u>https://labor.vermont.gov/form/report-ui-fraud</u>. The fraud webpage is now available at: <u>https://labor.vermont.gov/ui-fraud</u>.
- More information will be available on claimants with education wages later this week, as well as additional return to work FAQs.
- Our mainframe experienced a technical issue over the weekend, which resulted in claimants not being able to file their weekly claim yesterday. The issue has since been resolved; however, some claimants may need to have their PIN reset by calling the claimant assistance line. Claimants have until Fridays at 4:30pm to file.
- As a reminder, we have issued guidance on returning to work for employees (claimants) and employers which can be found on our website: <u>https://labor.vermont.gov/unemployment-insurance/refusal-return-work-covid-19</u>

Call Center Update

- The Department is holding daily Q&A sessions with Maximus agents, so they are able to answer more questions when claimants call rather than adding them to an escalation sheet for UI staff to follow up on.
- There is a new chat function available for individuals who use the "Get Help" tab on the Department's homepage. If an individual cannot get their issue resolved through the 'chatbot,' they are then prompted to begin a real-time chat with an agent. The real-time chat will be more broadly promoted beginning next week.
- On June 9th, the call volume was 4,816 and the average hold time was 1 minute and 46 seconds.

UI Claimant Inquiry Tool (UI-CIT)

- We are identifying the various methods claimants use to reach out to the Department and will begin to funnel all inquiries through the UI-CIT by the end of the week.
- The Department has received 135 inquiries through the UI-CIT since the soft launch. Of those, staff have resolved 83 inquiries and are working through the remaining 52.



Traditional Unemployment Insurance (TUI)

Unemployment Insurance		
Total Initial Claimants Filed	102,762	Total Number of Initial Claimants.
Initial Claimants Eligible for UI	73,134	Number of claimants eligible for UI.
Initial Claimants Eligible for UI -	66,496	Number of claimants who are receiving, or have
Paid		received, UI benefits.
Initial Claimants Eligible for UI - Not Paid	6,638	Number of claimants who meet basic eligibility
		thresholds, and who either have issues on their claim or
		are no longer filing.
UI Trust Fund Balance	\$328,640,531	Trust Fund balance can fluctuate due to benefit
		payments, earned interest, employer contributions, and
		federal reimbursements. (Note: Balance as of 3/1/2020
		\$506,157,247)

Pandemic Unemployment Assistance (PUA)

Pandemic Unemployment Assistance		
Claimants Potentially PUA	26,985	Total number of claimants that could complete the PUA
Eligible		application and are in the system
Claimants in PUA – Filed	18,286	# of claimants who have completed the PUA application
Claimants in PUA – Filed &	17,511	# of eligible claimants
Eligible		
Claimants in PUA – Filed &	762	# of ineligible claimants
Ineligible		
Claimants Eligible for PUA -	15,782	# of eligible claimants receiving PUA benefit.
Filed and Paid		
Claimants in PUA -Filed and Not	1,729	# of claimants that have a payment pending, issue on
Paid		weekly claim to resolve, or have returned to work and
		are not filing.
Total PUA Benefits Dispersed	\$109,066,959	Total amount of PUA benefits paid

(This section intentionally left blank)



APPENDIX

Popular Links:

- <u>Click here for PUA general information</u>
- <u>Click here for PUA FAQs</u>
- <u>Click here for PUA application video demonstration</u>
- <u>Click here for unemployment general information</u>
- <u>Click here for frequently asked questions</u>
- <u>Click here for Return to Work Frequently Asked Questions</u>

Figure 1.1

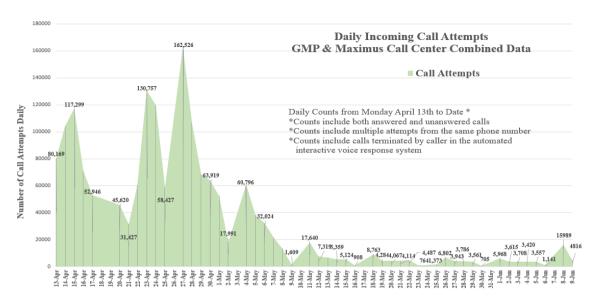


Figure 1.2

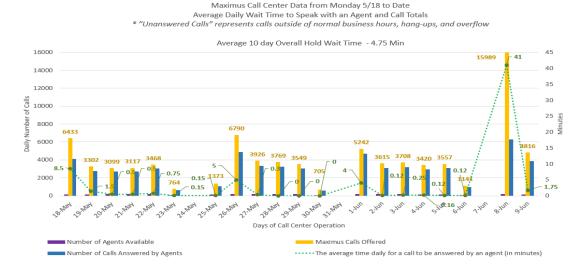
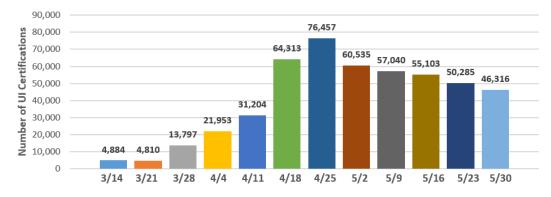




Figure 2.1

Number of Weekly UI Certifications (Continued Claims) Weekly Totals - 2020



Number of PUA Weekly Certifications: Weekly Totals - 2020

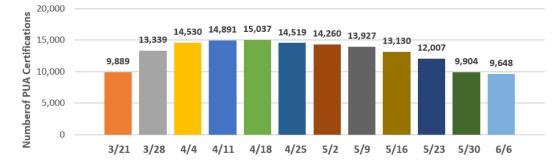


Figure 2.2

