

To: Vermont Legislature

From: Michael Harrington, Interim Labor Commissioner

Date: June 2, 2020

Subject: Unemployment Insurance Daily Update

This report includes both new and continuing efforts. New information is in RED.

General Updates

- Overall, the Department is seeing a decrease in the number of weekly claims being filed. This is likely due to individuals returning to work. (see Figure 2.1)
- The Department has implemented a Fraud Unit that will handle fraudulent claims involving identity theft. Additionally, the state has set up an inter-agency fraud task force with representation from the Department of Labor, the Agency of Digital Services, the Vermont State Police, the Department of Financial Regulation, and the Agency of Administration. These efforts are in response to the growing number of fraudulent UI claims being reported across the country.

Call Center Update

- The Department is holding daily Q&A sessions with Maximus agents, so they are able to answer more questions when claimants call rather than adding them to an escalation sheet for UI staff to follow up on.
- On June 1st, the call volume was 5,968, and the average hold time was 4 minutes.

UI Claimant Inquiry Tool (UI-CIT)

• The Department has received 67 inquiries through the UI-CIT since its soft launch. Of those, staff have resolved 37 inquiries and are working through the remaining 30. We anticipate making the tool available to the public in the coming weeks.

Traditional Unemployment Insurance (TUI)

Unemployment Insurance			
Total Initial Claimants Filed	100,628	Total Number of Initial Claimants.	
Initial Claimants Eligible for UI	71,780	Number of claimants eligible for UI.	
Initial Claimants Eligible for UI -	65,218	Number of claimants who are receiving, or have received, UI	
Paid		benefits.	
Initial Claimants Eligible for UI - Not	6,562	Number of claimants who meet basic eligibility thresholds, and	
Paid		who either have issues on their claim or are no longer filing.	
UI Trust Fund Balance	\$356,749,994	Trust Fund balance can fluctuate due to benefit payments,	
		earned interest, employer contributions, and federal	
		reimbursements. (Note: Balance as of 3/1/2020 \$506,157,247)	



Pandemic Unemployment Assistance (PUA)

Pandemic Unemployment Assistance		
Claimants Potentially PUA Eligible	26,565	Total number of claimants that could complete the PUA
		application and are in the system
Claimants in PUA – Filed	17,652	# of claimants who have completed the PUA application
Claimants in PUA – Filed & Eligible	16,952	# of eligible claimants
Claimants in PUA – Filed &	691	# of ineligible claimants
Ineligible		# of mengible claimants
Claimants Eligible for PUA - Filed	15,125	# of eligible claimants receiving PUA benefit.
and Paid		
Claimants in PUA -Filed and Not	1,827	# of claimants that have a payment pending, issue on weekly
Paid		claim to resolve, or have returned to work and are not filing.
Total PUA Benefits Dispersed	\$94,733,211	Total amount of PUA benefits paid

(This section intentionally left blank)



APPENDIX

Popular Links:

- Click here for PUA general information
- Click here for PUA FAQs
- <u>Click here for PUA application video demonstration</u>
- Click here for unemployment general information
- Click here for frequently asked questions
- Click here for Return to Work Frequently Asked Questions

Figure 1.1

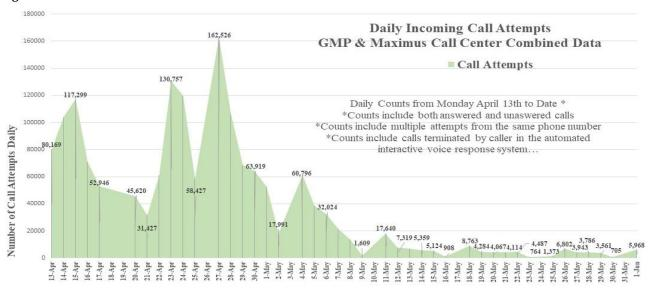
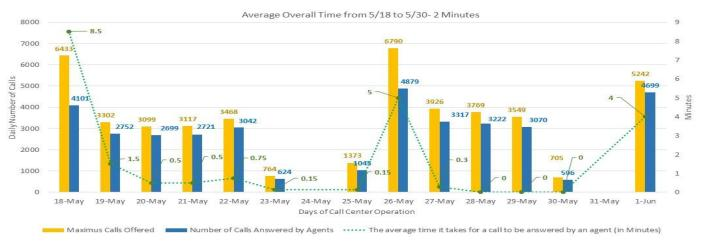


Figure 1.2



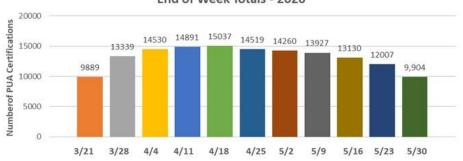


The data presented in this publication represents unofficial information collected from a variety of sources, and is being provided in order to ensure transparency, the freedom of information, and a well-informed public. While it is accurate to the extent ascertainable by the Department at the time of publication, it has not been subject to inspection or validation, and does not constitute verified employment data for the purposes of required reporting and formal release. This data is for the sole purpose of informing the public and shall not be recreated or reposted in any way, without this disclaimer. The information provided herein is not related in any way to the certified data provided to the U.S. Department of Labor.



Figure 2.1

Number of PUA Weekly Certifications: End of Week Totals - 2020



Number of Weekly UI Certifications End of Week Totals - 2020

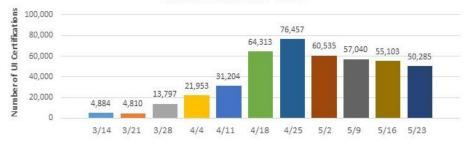
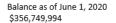
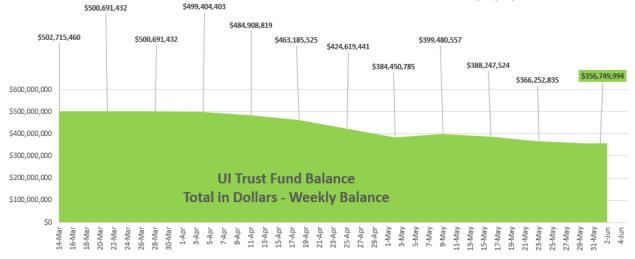


Figure 2.2





Weekly Totals for Weeks Ending:

The data presented in this publication represents unofficial information collected from a variety of sources, and is being provided in order to ensure transparency, the freedom of information, and a well-informed public. While it is accurate to the extent ascertainable by the Department at the time of publication, it has not been subject to inspection or validation, and does not constitute verified employment data for the purposes of required reporting and formal release. This data is for the sole purpose of informing the public and shall not be recreated or reposted in any way, without this disclaimer. The information provided herein is not related in any way to the certified data provided to the U.S. Department of Labor.