

To: Vermont Legislature

From: Michael Harrington, Labor Commissioner

Date: June 24, 2020

Subject: Unemployment Insurance Daily Update

This report includes both new and continuing efforts. New information is in RED.

General Update

- Fraud Update: We now have an active Fraud Unit at the Department and are meeting with the full UI Taskforce on a weekly basis. Vermonters are encouraged to report suspected fraud to the Department by contacting our fraud tip line at 802-828-4101. This line is exclusively for fraud reports. The fraud webpage is now available at: https://labor.vermont.gov/ui-fraud. Once the Department receives identity fraud reports (via online form or by phone), outreach is made to the individual within three business days.
- Reminder: All VDOL offices remain closed to the public. If you have constituents looking for UI
 assistance, they should call the claimant assistance line (877-214-3332) or submit an online Claim Inquiry
 (https://vermont.force.com/DOLClaim/s/claimant-inquiry).
- The Department is finalizing the business process and communications plan for individuals who have exhausted their additional 13 weeks of benefits (PEUC) and will move into the Extended Benefits program in the coming weeks.

Call Center Update

- The Department is holding daily Q&A sessions with Maximus agents, so they are able to answer more questions when claimants call rather than adding them to an escalation sheet for UI staff to follow up on.
- We continue to review the escalation process with Maximus to improve/shorten the 'time to resolution'
 for claims with advanced issues.
- On June 23rd the call volume was 3,743 and the average hold time was 8 seconds.

UI Claimant Inquiry Tool (UI-CIT)

- There are currently 33 open cases staff are working to resolve. The oldest case is from June 15, 2020.
- Reminder: All claimant issues must first go through the call center (877-214-3332). If at that time, the claimant still cannot get their issue resolve, the claimant can then report their issue through the online Claimant Inquiry Tool at https://vermont.force.com/DOLClaim/s/claimant-inquiry.



Traditional Unemployment Insurance (TUI)

| Unemployment Insurance | | |
|---|---------------|---|
| Total Initial Claimants Filed | 106,697 | Total Number of Initial Claimants. |
| Initial Claimants Eligible for UI | 75,595 | Number of claimants eligible for UI. |
| Initial Claimants Eligible for UI - Paid | 68,334 | Number of claimants who are receiving, or have received, UI benefits. |
| Initial Claimants Eligible for UI - Not Paid | 7,261 | Number of claimants who meet basic eligibility thresholds, and who either have issues on their claim or are no longer filing. |
| UI Trust Fund Balance | \$333,861,398 | Trust Fund balance can fluctuate due to benefit payments, earned interest, employer contributions, and federal reimbursements. (Note: Balance as of 3/1/2020 \$506,157,247) |

Pandemic Unemployment Assistance (PUA)

| Pandemic Unemployment Assistance | | |
|---|---------------|---|
| Claimants Potentially PUA | 27,758 | Total number of claimants that could complete the PUA |
| Eligible | | application and are in the system |
| Claimants in PUA – Filed | 19,196 | # of claimants who have completed the PUA application |
| Claimants in PUA – Filed & | 18,325 | # of eligible claimants |
| Eligible | | |
| Claimants in PUA – Filed & | 871 | # of ineligible claimants |
| Ineligible | | # Of Hengible Claimants |
| Claimants Eligible for PUA - | 16,432 | # of eligible claimants receiving PUA benefit. |
| Filed and Paid | | |
| Claimants in PUA -Filed and Not Paid | 1,893 | # of claimants that have a payment pending, issue on |
| | | weekly claim to resolve, or have returned to work and |
| | | are not filing. |
| Total PUA Benefits Dispersed | \$128,933,006 | Total amount of PUA benefits paid |

(This section intentionally left blank)



APPENDIX

Popular Links:

- Click here for PUA general information
- Click here for PUA FAQs
- Click here for PUA application video demonstration
- <u>Click here for unemployment general information</u>
- Click here for frequently asked questions
- Click here for Return to Work Frequently Asked Questions

Figure 1.1

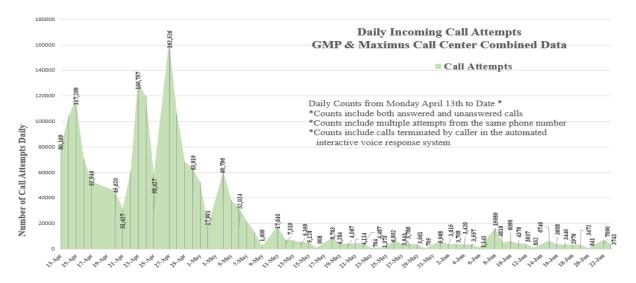
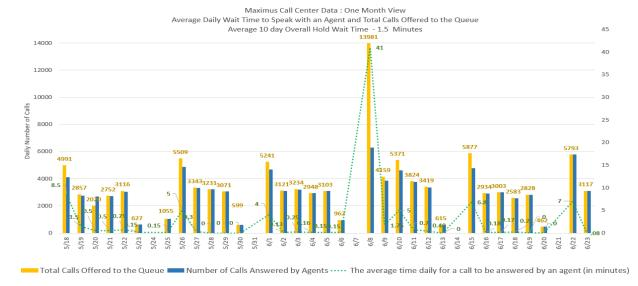


Figure 1.2

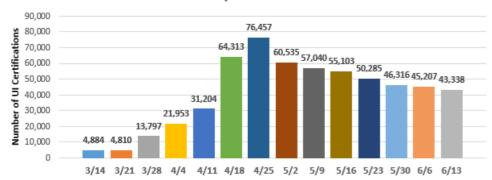


The data presented in this publication represents unofficial information collected from a variety of sources, and is being provided in order to ensure transparency, the freedom of information, and a well-informed public. While it is accurate to the extent ascertainable by the Department at the time of publication, it has not been subject to inspection or validation, and does not constitute verified employment data for the purposes of required reporting and formal release. This data is for the sole purpose of informing the public and shall not be recreated or reposted in any way, without this disclaimer. The information provided herein is not related in any way to the certified data provided to the U.S. Department of Labor.



Figure 2.1

Number of Weekly UI Certifications (Continued Claims) Weekly Totals - 2020



Number of PUA Weekly Certifications: Weekly Totals - 2020

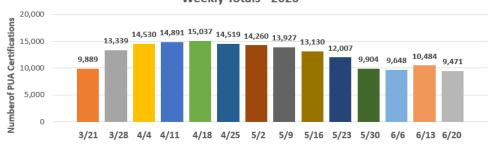
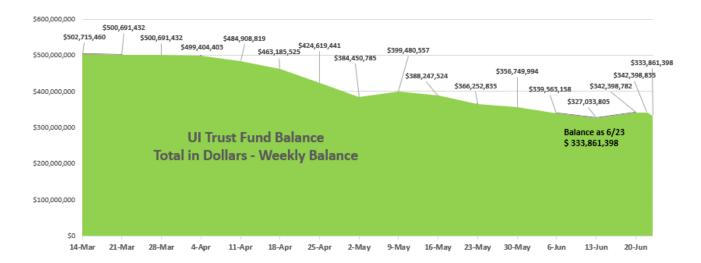


Figure 2.2



The data presented in this publication represents unofficial information collected from a variety of sources, and is being provided in order to ensure transparency, the freedom of information, and a well-informed public. While it is accurate to the extent ascertainable by the Department at the time of publication, it has not been subject to inspection or validation, and does not constitute verified employment data for the purposes of required reporting and formal release. This data is for the sole purpose of informing the public and shall not be recreated or reposted in any way, without this disclaimer. The information provided herein is not related in any way to the certified data provided to the U.S. Department of Labor.