

To:Vermont LegislatureFrom:Michael Harrington, Labor CommissionerDate:June 25, 2020Subject:Unemployment Insurance Daily Update

This report includes both new and continuing efforts. New information is in RED.

General Update

- Fraud Update: We now have an active Fraud Unit at the Department and are meeting with the full UI Taskforce on a weekly basis. Vermonters are encouraged to report suspected fraud to the Department by contacting our fraud tip line at 802-828-4101. This line is exclusively for fraud reports. The fraud webpage is now available at: https://labor.vermont.gov/ui-fraud. Once the Department receives identity fraud reports (via online form or by phone), outreach is made to the individual within three business days.
- Reminder: All VDOL offices remain closed to the public. If you have constituents looking for UI assistance, they should call the claimant assistance line (877-214-3332) or submit an online Claim Inquiry (<u>https://vermont.force.com/DOLClaim/s/claimant-inquiry</u>).
- The Department is finalizing the business process and communications plan for individuals who have exhausted their additional 13 weeks of benefits (PEUC) and will move into the Extended Benefits program in the coming weeks.

Call Center Update

- The Department is holding daily Q&A sessions with Maximus agents, so they are able to answer more questions when claimants call rather than adding them to an escalation sheet for UI staff to follow up on.
- We continue to review the escalation process with Maximus to improve/shorten the 'time to resolution' for claims with advanced issues.
- On June 24th the call volume was 3,864 and the average hold time was 11 seconds.

UI Claimant Inquiry Tool (UI-CIT)

- There are currently 17 open cases staff are working to resolve. The oldest case is from June 23, 2020.
- Reminder: All claimant issues must first go through the call center (877-214-3332). If at that time, the claimant still cannot get their issue resolve, the claimant can then report their issue through the online Claimant Inquiry Tool at <a href="https://www.https://ww



Traditional Unemployment Insurance (TUI)

Unemployment Insurance		
Total Initial Claimants Filed	107,055	Total Number of Initial Claimants.
Initial Claimants Eligible for UI	75,777	Number of claimants eligible for UI.
Initial Claimants Eligible for UI -	68,502	Number of claimants who are receiving, or have
Paid		received, UI benefits.
Initial Claimants Eligible for UI - Not Paid	7,275	Number of claimants who meet basic eligibility
		thresholds, and who either have issues on their claim or
		are no longer filing.
UI Trust Fund Balance	\$333,697,022	Trust Fund balance can fluctuate due to benefit
		payments, earned interest, employer contributions, and
		federal reimbursements. (Note: Balance as of 3/1/2020
		\$506,157,247)

Pandemic Unemployment Assistance (PUA)

Pandemic Unemployment Assistance		
Claimants Potentially PUA	27,835	Total number of claimants that could complete the PUA
Eligible		application and are in the system
Claimants in PUA – Filed	19,301	# of claimants who have completed the PUA application
Claimants in PUA – Filed &	18,394	# of eligible claimants
Eligible		" of englote chaintanto
Claimants in PUA – Filed &	885	# of ineligible claimants
Ineligible		
Claimants Eligible for PUA -	16,474	# of eligible claimants receiving PUA benefit.
Filed and Paid		
Claimants in PUA -Filed and Not Paid	1,920	# of claimants that have a payment pending, issue on
		weekly claim to resolve, or have returned to work and
		are not filing.
Total PUA Benefits Dispersed	\$129,563,006	Total amount of PUA benefits paid

(This section intentionally left blank)



APPENDIX

Popular Links:

- <u>Click here for PUA general information</u>
- <u>Click here for PUA FAQs</u>
- <u>Click here for PUA application video demonstration</u>
- <u>Click here for unemployment general information</u>
- <u>Click here for frequently asked questions</u>
- <u>Click here for Return to Work Frequently Asked Questions</u>

Figure 1.1

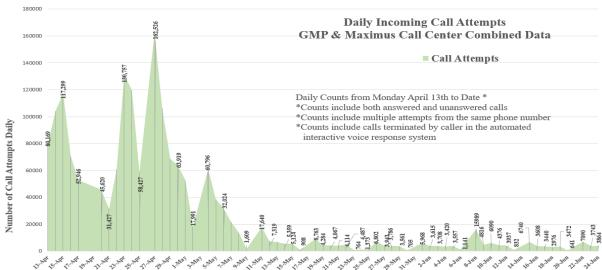


Figure 1.2

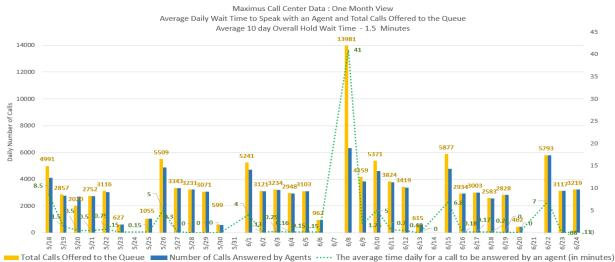
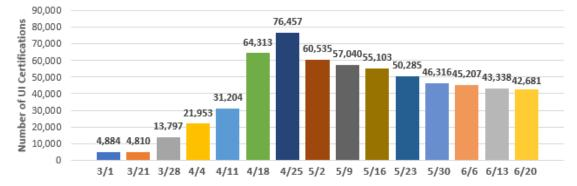




Figure 2.1





Number of PUA Weekly Certifications: Weekly Totals - 2020

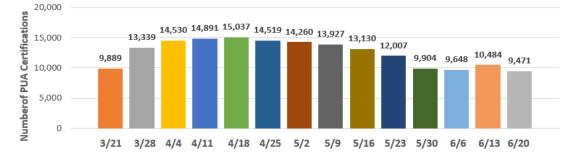


Figure 2.2

